

JOE LOMBARDO GOVERNOR

CHRIS SEWELL DIRECTOR

DRAZEN ELEZ ADMINISTRATOR

FFY24: 10/01/2023 - 09/30/2024

Third Quarter NSRC Goals and Indicators: 10/01/2024 - 06/30/2024


August 16, 2024

NSRC Quarterly FFY 24 Second Quarter

Goal #1: Increase Number of Competitive Integrated Employment Outcomes

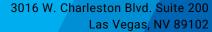
Federal Fiscal Year	Clients Closed With An Employment Outcome	Goal
2020	453	822
2021	453	822
2022	552	550
2023	507	550
2024	381	550
2025		575

Phone: (702) 486-5060











Measures:

Clients that closed successfully (90 days of employment) in the report timeframe.

Goal #2:


Increase Participation of Students With a Disability in Pre-Employment Transition Services (Pre-ETS).

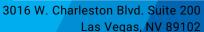
Federal Fiscal Year	Potentially Eligible & Eligible Transition Students That Received Pre-ETS Service	Goal
2020	1,156	1,898
2021	393	1,898
2022	617	500
2023	617	750
2024	1,064	To Be Determined
2025		

Measures:

Student with a Disability (SWD), age 14 - 21, with an actual service and/or authorization in any of the five Pre-ETS categories: Counseling on Post-Secondary Education, Instruction in Self Advocacy, Job Exploration, Counseling, Work Based Learning Experiences and Workplace Readiness Training with a service begin date in the report timeframe.

Phone: (702) 486-5060









Goal #3:Increase Participation of Potentially Eligible Students With a Disability in VR Services.

Federal Fiscal Year	Total Transition Student Applications	Goal
2020	506	1,014
2021	147	1,014
2022	772	200
2023	812	250
2024	693	250
2025		250

Measures:

Students With a Disability, age 14 - 21, with an Application Date in the report timeframe.

Phone: (702) 486-5060

Fax: (702) 486-3038

VRNevada.nv.gov










Goal #4: Increase Participation of Supported Employment (SE) Consumers in VR

Federal Fiscal Year	Total Open Supported Employment Consumers	Supported Employment Consumers Closed With an Employment Outcome	Goal
2020	529	83	786
2021	812	97	786
2022	448	117	35%
2023	521	130	35%
2024	624	87	475
2025			550

Measures:

Supported Employment Consumers with an Application, Eligibility, Service and/or Employment Date in the report timeframe and Closure Date is NULL.

Phone: (702) 486-5060











Goal #5:

Increase Participation of Targeted Disability Groups in VR Services.

Federal Fiscal Year	Clients with a Mental Health Disability * who Closed With An Employment Outcome	Clients who are Blind or Visually Impaired * who Closed With An Employment Outcome	Clients who are Deaf or Hard of Hearing * who Closed With An Employment Outcome
2020	162		
2021	184		
2022	173		
2023	92		
2024	106	22	53
2025			

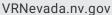
Measures:

Clients that closed successfully (90 days of employment) in the report timeframe. *Mental Health Disabilities include depression and other mood disorders, alcohol abuse or dependence, anxiety disorders, eating disorders, drug abuse or dependence, mental illness not listed elsewhere, personality disorders, schizophrenia and other psychotic disorders.

*Blind or Visually Impaired Disabilities include blindness, deaf-blindness, other visual impairment.

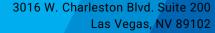
*Deaf or Hard of Hearing Disabilities include deafness primary communication auditory, deafness primary communication visual, hearing loss primary communication auditory, hearing loss primary communication visual, other hearing impairment.

Phone: (702) 486-5060











Indicator #1:

Average Caseload size by Bureau.

Federal Fiscal Year	Bureau of Vocational Rehabilitation (BVR)	Bureau of Services to the Blind and Visually Impaired (BSBVI)
2024	76	61
2025		

Measures:

Cases in Open status (Application, Eligible, Service, Employed).

Indicator #2:

700 Hour Program.

Federal Fiscal Year	Number of active participants in the 700-hour program.	Number of participants completed the 700-hour program and achieved competitive integrated employment.
2024	19	28
2025		

Phone: (702) 486-5060



